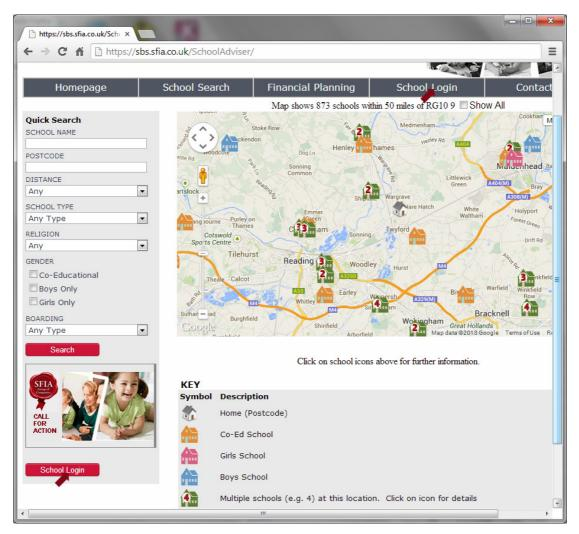
School Guide for School Adviser

The site is located at <u>https://sbs.sfia.co.uk/SchoolAdviser/</u>. We recommend you use recent versions of Internet Explorer, Firefox or Chrome to view the site.

To amend your school's data, click on the School Login link in the header or the button in the left hand pane.



Logon with the username and password given.

You will be taken to your school's edit page. It will look something like the following screenshot.

Firefox School Edit	1. 13	
👕 schoola	adviser	
Homepage	School Search Financial Planning	School Login Contact Us
Tutorial	Test School	
Get Current	Browse No file selected. Upload Undo	
Duplicate	Test Prep School	
Delete	School Name Test Prep School	
Validate & Save	Town NO WEBSITE Age Range 11 to 19	E
Save	Gender Co.ed ↓ Pupils 22	
Publish Current	Religious Affiliation Protestant - Head Ms Headmistress	
Publish All	Read two readmistress Boarding No ↓ Annual Day Fees £0 to £0	Browse_ No file selected. Upload Stock
Preview	Fees Date 2011/2012 ▼ Website http://www.dfes.gov.uk/cgi-bin/perform	Address Ravenswood Village
Feedback	Email annie.lawson@norwood.org	Crowthorne Berkshire
	Callebra Twyford Windsor Colhbrod	Postcode RG45 6BQ
JOIN ADVISER	Earley Binfreger Staines-Upor Shinfield Bracknell Ascot Virginia Water Chert	Telephone 01344 755508 Facebook
BURSARY	Crowthorne Map data @2013 Google Terms of Use * Report 2 map error	Twitter Data Validated Yes

The Edit page displays a staged copy of your school data. You may change this data and save it. Nothing will go live until you publish the site.

Update the form fields as appropriate. Click on the save button to save your data. This will not update the live data shown to parents. Before you publish, you need to validate the data by clicking on the "Validate and Save" button. The program will highlight any invalid or required missing fields.

Firefox School Edit	+	13	
Tutonai			
Get Current	Browse_ No file s	selected. Upload Und	0
Duplicate	Test Prep School	I	
Delete			Select
	School Name	Test Prep School] [
Validate & Save	Town Age Range	Bracknell 5 to 11]
Save	Gender	Co-ed 💌	
	Pupils	345	Please enter a name in this field?
Publish Current	Religious Affiliation Head	Church of England	
	Boarding	No 🔻	Browse_ No file
Publish All	Annual Day Fees	£5000 to £ 6000	
Preview	Fees Date	2013/2014 💌	
•	Website	http://www.schooltest.co.uk	Address Bray *

Graphics

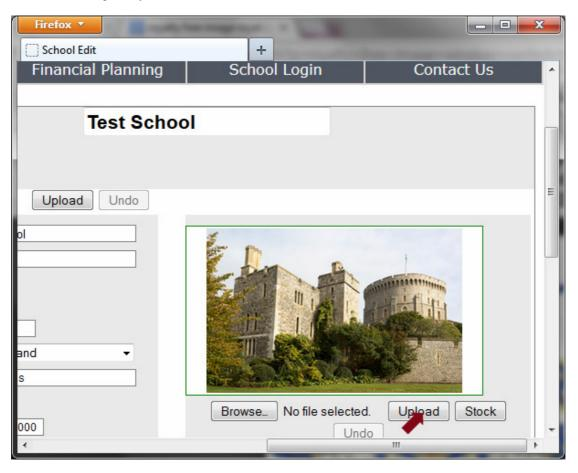
You may upload a coat of arms or school logo graphic and any image of the school. The logo area is 86px by 86px, the school image area is 320px wide by 180px high, however you may upload any shape or size image, provided it is not bigger than 500 Kbytes. If the image height to width ratio does not match the image area, its ratio will be maintained but the image is scaled to fit one of the dimensions.

The program will accept files with the extension **bmp**, **jpg**, **jpeg**, **gif**, **png**.

Homepage	School S	earch	Financial Planning			
Tutorial			Test School			
Get Current Duplicate	Browse_ No file so Test Prep School	elected.	Upload Undo			
Delete			Se			
Validate & Save	School Name Town Age Range	Test Prep School Bracknell 5 to 11				

To upload a school logo or coat of arms, click on browse (as shown above). Choose a file in the dialogue that appears and click on the upload button. The image will be uploaded. The image will not be used, however, until the school is saved (with either the "save" or "validate and Save" buttons).

If you wish to revert to the previous image, click on the "undo" button. This needs to be done before you save the school data.



The school image may be selected in a similar manner.

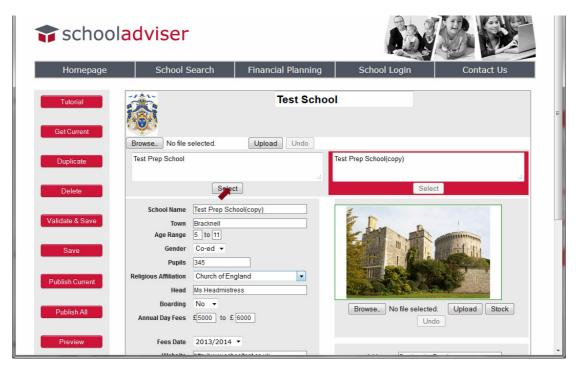
There are a few stock photos available to illustrate a school. Repeatedly Click on "stock" to review the images available.

You may preview what the saved "staged" version of the school will look like by clicking on the "Preview" button in the left hand pane,

Sub-schools

Where schools comprise distinct underlying sub-schools, it is useful to parents to show data for each sub-school. Typically a sub-school may be a pre-prep, preparatory, senior or a sixth form college. Another distinction may be that boy only and girls only schools exist for the same age range.

To create a sub-school, click on the "duplicate" button in the left hand pane.



A complete copy of the school data will be generated with "(copy)" appended to the school name. Each sub-school will be listed independently in the school search page, but grouped together as shown in the details page. To select a sub-school to edit, click on the "Select" button as shown above. If you have updated any data that you wish to keep, click on "Save" or "Validate and Save" before selecting another sub-school.

You may delete a sub-school by clicking on the "delete" button in the left hand pane. This will not delete the live version of the sub-school until you click on the "Publish All" button (see below).

You are not permitted to delete all sub-schools, i.e. there is always at least one on display. If you wish to be removed from the listing, please Email us.

Publishing New Versions of your School Data

You may publish a sub-school, i.e. make the searchable school the same as your staged version, by clicking on the "Publish Current" button in the left hand pane. You may publish all sub-schools by clicking on the "Publish All" button.

If a sub-school has been deleted in your staged version, it will be deleted from the live version.

Contact Us

If you have any questions, please call us on 0845 4583690 or email webmaster@sfia.co.uk.